

701 Tomahawk Dr, Kutztown, PA 19530

Executive Summary



14,000 SF
\$10.50 SF/Yr (NNN)
1.63 Acres
20,000 SF
1
LI - Light Industrial
Perimeter - 19 Feet Center - 21 Feet
2013
Propane

PROPERTY OVERVIEW

Excellent opportunity to lease industrial space that is currently operating as a machine shop. The production area is 13,000 SF and has an office, break room and restrooms. The office area is approximately 1,000 SF and includes two offices, IT room and restroom. The production area has 1 drive-in door. Permitted uses include light manufacturing of beverages, food products, packaging, packing, furniture, hardware, tools and other products assembled or fabricated from prepared metallic and non-metallic materials. Availability to purchase or lease machine shop equipment.

PROPERTY FEATURES

- Pristine condition, open production & warehouse space
- Heat in warehouse; heat and cooling in offices
- Ceiling mounted fans in production area
- 3 phase power
- Close proximity to route 222 in Kutztown and Lehigh Valley
- For additional information contact: Casey Feinberg Keller Ckeller@feinbergrea.com or 610-709-6232


CINDY MCDONNELL FEINBERG cfeinberg@feinbergrea.com Cell: 610.360.9733 Direct: 610.709.6233







701 Tomahawk Dr, Kutztown, PA 19530

Additional Photos









CINDY MCDONNELL FEINBERG cfeinberg@feinbergrea.com Cell: 610.360.9733 2 Direct: 610.709.6233





701 Tomahawk Dr, Kutztown, PA 19530

Location Maps





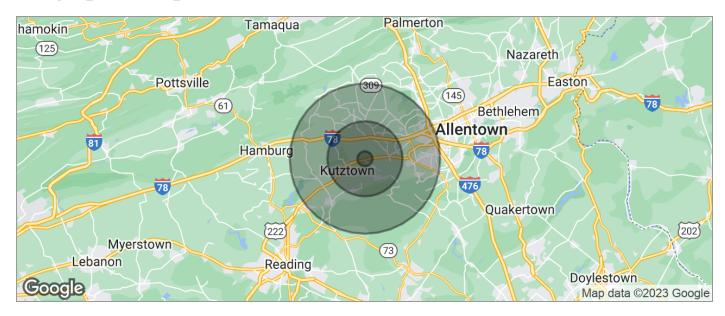
CINDY MCDONNELL FEINBERG cfeinberg@feinbergrea.com Cell: 610.360.9733 Direct: 610.709.6233





701 Tomahawk Dr, Kutztown, PA 19530

Demographics Map



POPULATION	1 MILE	5 MILES	10 MILES
TOTAL POPULATION	306	27,328	119,761
MEDIAN AGE	49.8	39.2	43.1
MEDIAN AGE (MALE)	49.4	38.2	41.8
MEDIAN AGE (FEMALE)	50.8	41.6	44.2
HOUSEHOLDS & INCOME	1 MILE	5 MILES	10 MILES
TOTAL HOUSEHOLDS	136	10,207	47,386
# OF PERSONS PER HH	2.3	2.7	2.5
AVERAGE HH INCOME	\$86,726	\$86,642	\$101,503
AVERAGE HOUSE VALUE	\$216,879	\$223,288	\$254,033
	Ψ=10,0/9	Ψ==0,==0	Ψ – 0 1 , ~00
RACE	1 MILE	5 MILES	10 MILES
RACE	1 MILE	5 MILES	10 MILES
RACE % WHITE	1 MILE 97.7%	5 MILES 90.7%	10 MILES 87.1%
RACE % WHITE % BLACK	1 MILE 97.7% 0.0%	5 MILES 90.7% 3.2%	10 MILES 87.1% 3.9%
RACE % WHITE % BLACK % ASIAN	1 MILE 97.7% 0.0% 0.0%	5 MILES 90.7% 3.2% 1.9%	10 MILES 87.1% 3.9% 4.1%
RACE % WHITE % BLACK % ASIAN % HAWAIIAN	1 MILE 97.7% 0.0% 0.0% 0.0%	5 MILES 90.7% 3.2% 1.9% 0.0%	10 MILES 87.1% 3.9% 4.1% 0.1%
RACE % WHITE % BLACK % ASIAN % HAWAIIAN % INDIAN	1 MILE 97.7% 0.0% 0.0% 0.0% 0.0%	5 MILES 90.7% 3.2% 1.9% 0.0% 0.0%	10 MILES 87.1% 3.9% 4.1% 0.1%

^{*} Demographic data derived from 2020 ACS - US Census

CINDY MCDONNELL FEINBERG cfeinberg@feinbergrea.com Cell: 610.360.9733 Direct: 610.709.6233

